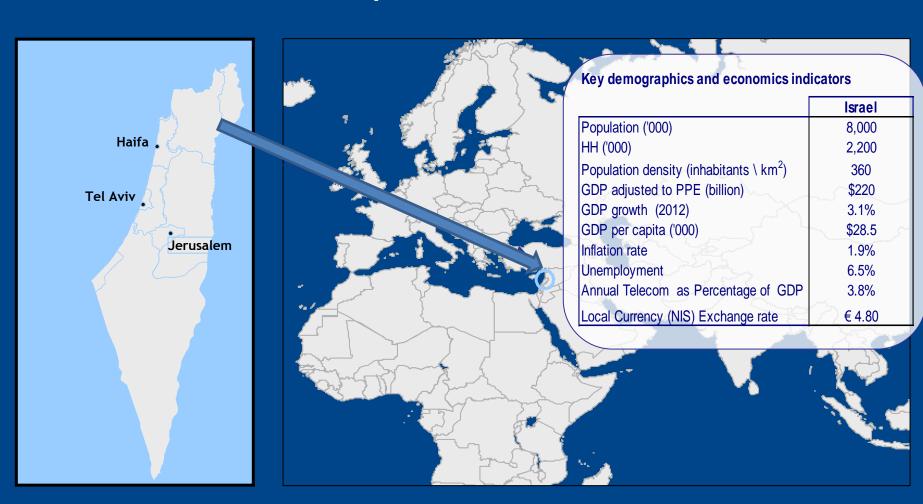


Forward-Looking Information and Statement

This presentation contains general data and information as well as forward looking statements about Bezeq The Israel Telecommunications Corp., Ltd ("Bezeq"). Such statements, along with explanations and clarifications presented by Bezeg's representatives, include expressions of management's expectations about new and existing programs, opportunities, technology and market conditions. Although Bezeg believes its expectations are based on reasonable assumptions, these statements are subject to numerous risks and uncertainties. These statements should not be regarded as a representation that anticipated events will occur or that expected objectives will be achieved. In addition, the realization and/or otherwise of the forward looking information will be affected by factors that cannot be assessed in advance, and which are not within the control of Bezeg, including the risk factors that are characteristic of its operations, developments in the general environment, external factors, and the regulation that affects Bezeg's operations.

Israel Macro Overview

A growing economy with strong fundamentals and a highly developed telecom market



BEZEQ

The largest provider of telecommunications services in Israel

- LTM Revenue: NIS 9.60 billion
- Most comprehensive range of offerings
 - 2.22 million fixed customer lines
 - 2.68 million cellular customer lines
 - 1.23 million broadband lines
 - 593,000 Pay-TV customers
- Highly dynamic market with one of the highest household broadband and mobile penetration rates
- LTM Dividends paid to shareholders totaling NIS 2.83 billion



The Bezeq Advantage



Strong market positions in all telecom sectors



Advanced nationwide infrastructure



Strong and stable financials enabling sector leading dividend policy



Strong, stable and experienced management team

BEZEQ GROUP

Wide diversification of advanced telecom services











walla@

Internet Portal



Call Center

Investments in Advanced Infrastructure

Fixed Line

Pelephone

Bezeq International



HIGH SPEED GSM+

HSPA



- Most advanced communications network in Israel
- FTTC, all IP, infrastructure for consumer and business customers
- 99% of Israeli households covered

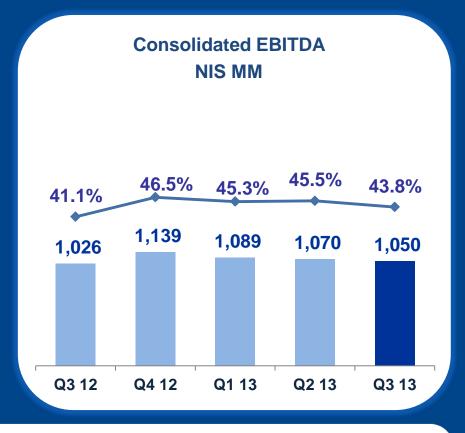
- HSPA (High Access Packet Speed) cellular technology offering 3.75 G speed
- Essential to accessing higher value segments of the mobile market
- Strong platform for rising smartphone demand and advanced data services

- New high-speed submarine cable system deployed between Israel and Europe
- Increasing bandwidth at affordable rates



Bezeq Group – Revenue & EBITDA

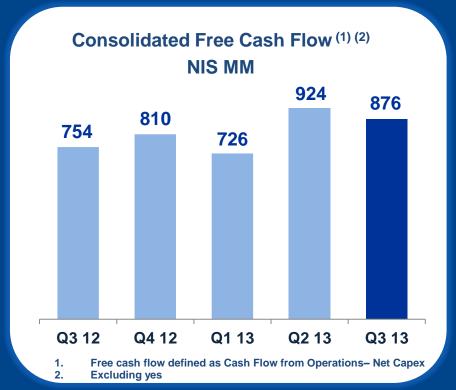




- Consolidated revenue in Q3 2013 increased 2.0% sequentially. The 3.8% Y-o-Y decline was mainly due to a reduction in Pelephone revenues from cellular services and equipment.
- EBITDA increased 2.3% Y-o-Y in Q3 as improvements in efficiency measures and cost cutting efforts enacted throughout the group companies had a positive impact.

Bezeq Group – CapEx & Free Cash Flow





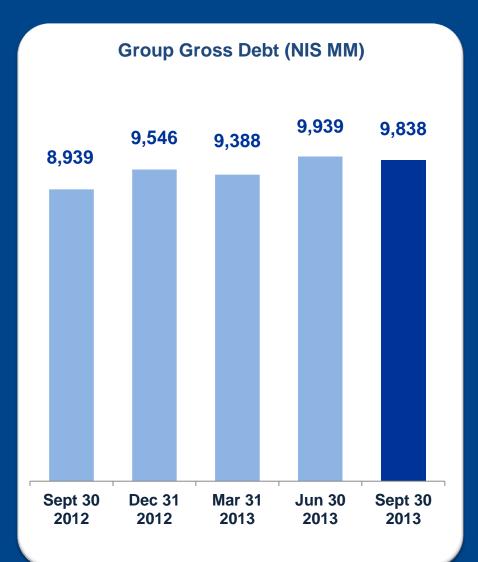
- Capex in Q3 2013 was positively influenced Y-o-Y by the completion of the NGN project and of Bezeq International's submarine cable deployment.
- Free cash flow in Q3 2013 increased 16.2% Y-o-Y due to the record cash flow from operating activities driven by increased profitability.

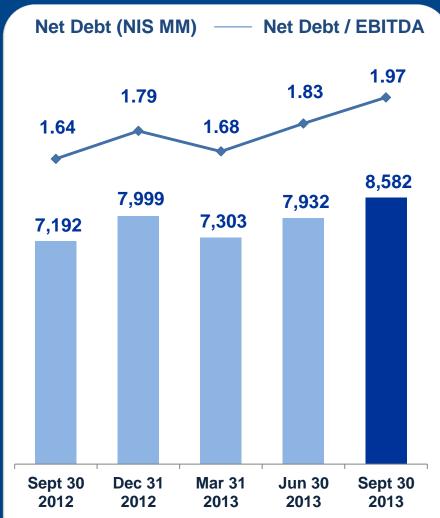
Sector Leading Dividend Policy



- Regular Dividends: 100% of net profit attributable to shareholders distributed as cash dividends on a semi-annual basis.
- Special Dividends: Six semi-annual NIS 500 million payments running from 2011 to 2013, as part of the Company's capital reduction plan. The sixth and final payment was made together with the regular dividend on September 15, 2013.

Bezeq Group – Debt





Regulatory Opportunities & Challenges



- Removal of structural separation
- Development of wholesale market

Cancellation of tariff supervision

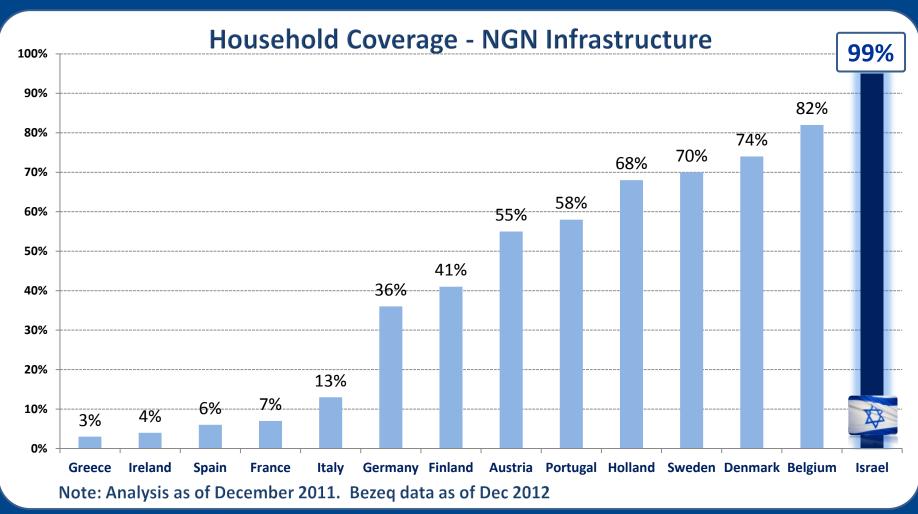




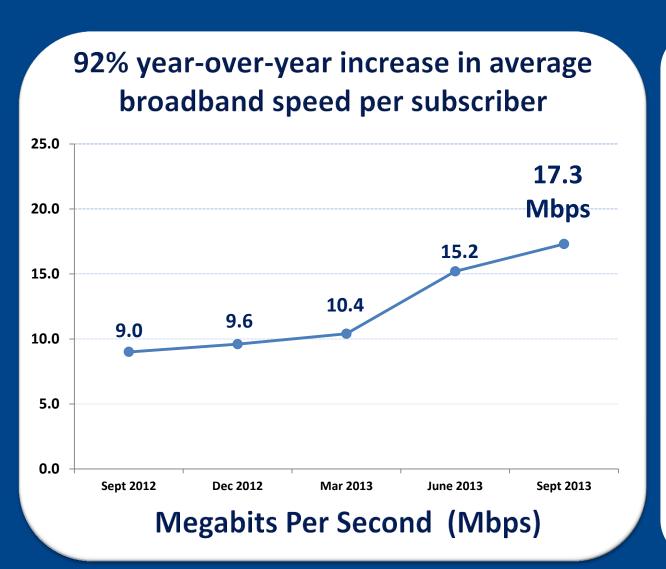
Bezeq is uniquely positioned as the dominant provider of the full range of telecom products and services in Israel

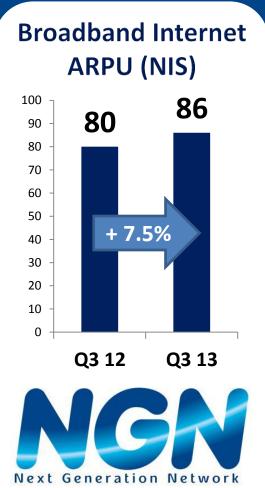
A Global Leader in NGN Deployment

With the NGN, Israel is one of the leading countries in the world in terms of telecom infrastructure and advanced services




NGN Increasing Average Broadband Speeds





Continuing to the next stage and expanding fiber deployment



bezeo

After Bezeq completed the network revolution, the focus now turns to the evolution stage

FTTH

FTTx - VDSL

ADSL & ADSL 2+



 $56 \sim 128 \text{ kbit/s}$



Text-based Internet

1 ~ 15 Mbit/s



Fast Internet, Streaming Media, Tele-working 20 ~ 100 Mbit/s



Multimedia Home, IPTV, OTT – Streaming

NGN

100 Mbps ~ 1 Gbps



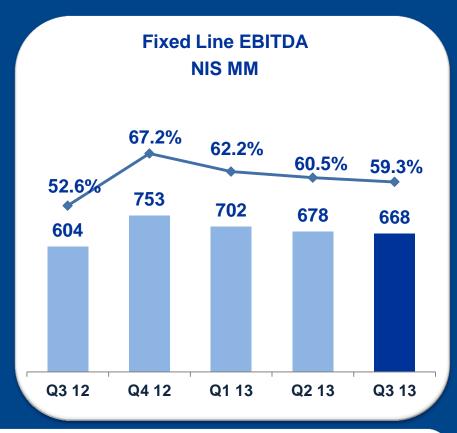
Future enhanced resolution broadcasting

Fiber NGN



Fixed Line – Revenue & EBITDA





- Revenue in Q3 2013 increased 0.5% sequentially. The 1.9% Y-o-Y decline was mainly due to a decrease in telephony revenues partially offset by a 14.1% increase in Internet revenue.
- EBITDA in Q3 2013 increased 10.6% Y-o-Y to NIS 668 million primarily due to the relative stabilization of revenues and a decrease in operating expenses.







- 2.68 million cellular customers
- 3.75 G speed HSPA technology
- Strong platform for advanced data services
- Highly competitive market



Pelephone is a winner in a challenging competitive environment



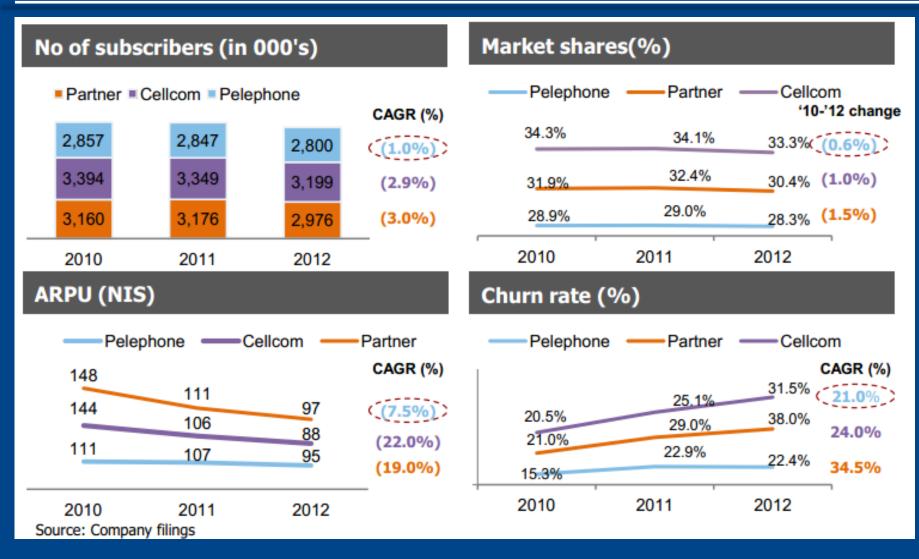
 Recent competitive dynamics and move to unlimited offerings resulted in lower ARPU and increased churn





- ■Pelephone executed the most successful crisis strategy among mobile operators, allowing it to emerge from the 2011-2012 market pressure as the clear winner among incumbent operators
 - Lowest increase in churn
 - Smallest loss of subscribers market share
 - Best financial results and KPIs

Pelephone outperformed its peers throughout the recent turmoil in the mobile market



Network Speed Leadership



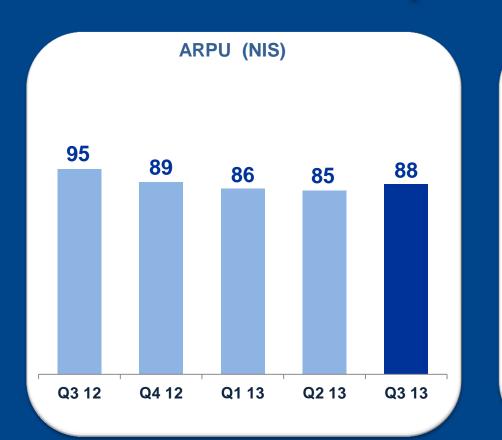
FASTEST IPHONE NETWORK WORLDWIDE



 Pelephone's HSPA was honored with the accolade of offering the highest average iPhone speed among 104 wireless carriers worldwide.

- Ookla Net Metrics

Pelephone KPIs

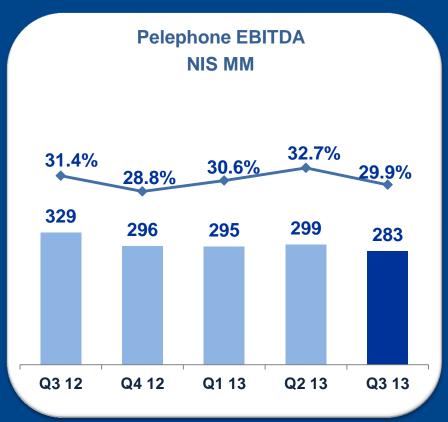




- ARPU increased sequentially by 3.5% in Q3 due to the positive effects of seasonality resulting in increased roaming service revenues.
- The 8.0% Y-o-Y increase in MOU was driven by a transition to unlimited call packages.

Pelephone – Revenue & EBITDA





■ The Y-o-Y decline in revenue was driven by an increased competitive environment resulting in a reduction in tariffs, partially offset by increased wholesale revenues from communication operators hosted on Pelephone's network



Bezeq International

Israel's Leading Internet & International Telecom Provider

ISP

ILD

ICT







- Leading broadbandInternet service in Israel
- Approximately 40%Internet market share
- Cutting edge infrastructure
- Customized service plans
- Advanced IP services


- International telephony
- Domestic telephony
- Top-tier international agreements
- Leading customer service

- Business class Internet, data, voice, hosting & integration services
- Israel's largest data center
- IT and Cloud Computing Services, Data
 Communication &
 Information Security
 Solutions

Bezeq International's Submarine Cable

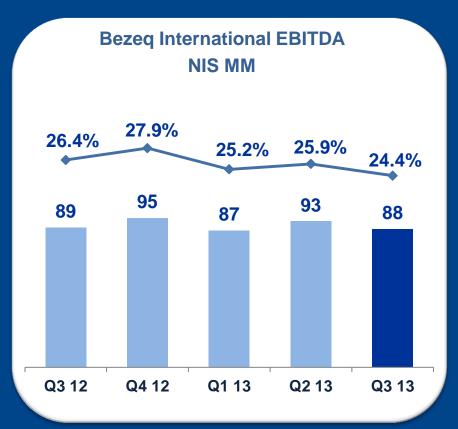
Bezeq International's new submarine cable provides a platform to:

- Better serve its customers via increased capacity and Internet speeds
- Increase revenue streams through additional capacity and services
- Reduce capital expenditures deriving from leasing capacity



Bezeq International – Revenue & EBITDA





- Revenue in Q3 2013 increased 6.2% Y-o-Y to a record NIS 360 million due to growth in ICT and hubbing activities as well as in Internet services delivered across the submarine cable and NGN.
- EBITDA in Q3 2013 declined 1.8% Y-o-Y to NIS 88 million, for an EBITDA margin of 24.4%.







A leader in designing the leisure & entertainment experience in Israeli home media

Israel's sole satellite provider and first television provider to offer digital broadcasts and interactive services

- Nationwide satellite availability
- 593,000 subscribers
- 40% market share
- 142 channels of content
 - Including 39 Yes branded channels

Yes – Advanced Services

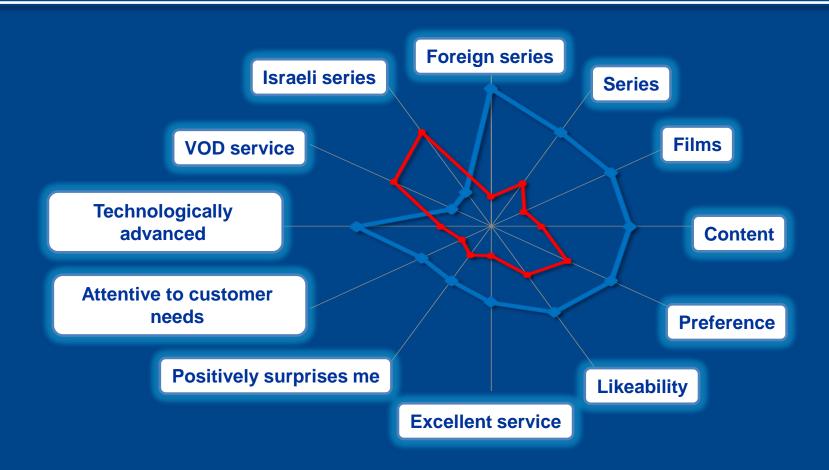




Ultimate Viewing Experience

- Leading Content
- High Definition Channels
- Video on Demand (VOD) & Pay Per View (PPV)
- Advanced Programming Services
- Home Network Solutions
- iPhone Mobile Application Integration

Yes' Brand Image Significant Advantages

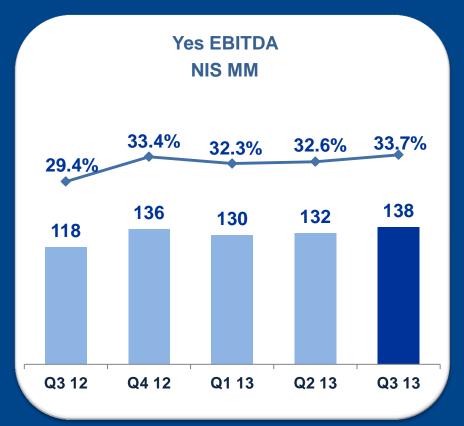


35

Total sample, image monitor – November 2012

Yes – Revenue & EBITDA





- Revenue in Q3 2013 increased 1.9% Y-o-Y to NIS 410 million primarily due to an increase in subscribers as well in the average revenue per subscriber.
- EBITDA in Q3 2013 increased 16.9% Y-o-Y to NIS 138 million, primarily due to an increase in revenues and a reduction in operating expenses.

Market Changes Create New Opportunities for the Bezeq Group





Thank You

For more information please visit www.bezeq.co.il