

#### Forward-Looking Information and Statement

This presentation contains general data and information as well as forward looking statements about Bezeq The Israel Telecommunications Corp., Ltd ("Bezeq"). Such statements, along with explanations and clarifications presented by Bezeq's representatives, include expressions of management's expectations about new and existing programs, opportunities, technology and market conditions. Although Bezeq believes its expectations are based on reasonable assumptions, these statements are subject to numerous risks and uncertainties. These statements should not be regarded as a representation that anticipated events will occur or that expected objectives will be achieved. In addition, the realization and/or otherwise of the forward looking information will be affected by factors that cannot be assessed in advance, and which are not within the control of Bezeq, including the risk factors that are characteristic of its operations, developments in the general environment, external factors, and the regulation that affects Bezeq's operations.

This presentation includes revenue and other figures that are based on external sources and various surveys and studies. Bezeq is not responsible for the content thereof. The information included in this presentation is based on information included in Bezeq's public filings. However, some of the information may be presented in a different manner and/or breakdown and/or is differently edited. In any event of inconsistency between Bezeq's public filings and the information contained in this presentation - the information included in the public filings shall prevail.

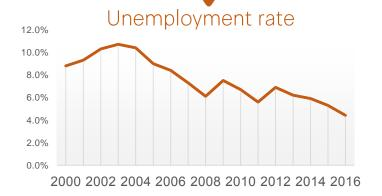
The information contained in this presentation or which will be provided orally during the presentation thereof, does not constitute or form part of any invitation or offer to sell, or any solicitation of any invitation or offer to purchase or subscribe for, any securities of Bezeq or any other entity, nor shall the information or any part of it or the fact of its distribution form the basis of, or be relied on in connection with or relating to any action, contract, commitment or to the securities of Bezeq. The presentation does not constitute a recommendation or opinion or substitute for the discretion of any investor.

# The Israeli economy combines the advantages of developed markets and emerging economies









Source: Central Bureau of Statistics data and Bank of Israel calculations



Source: Central Bureau of Statistics data and Bank of Israel calculations

Nominal GDP Growth, 2016



Source : Credit Suisse; Israel - Bank of Israel

Fitch Upgrades Israel's Credit Rating to A+ New rating in line with those of Standard & Poor's and Moody's.

#### S&P affirms A+ credit rating for Israel

Standard & Poor's affirms credit ratings for Israel, with a stable outlook. Finance Minister welcomes the announcement.





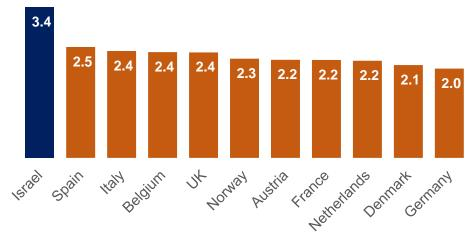
#### Israel Demographics

High population growth and large household size fueled by key sectors support market volumes and underlying growth





Average size of households 2016



Source: Credit Suisse; Israel - Central Bureau of Statistics



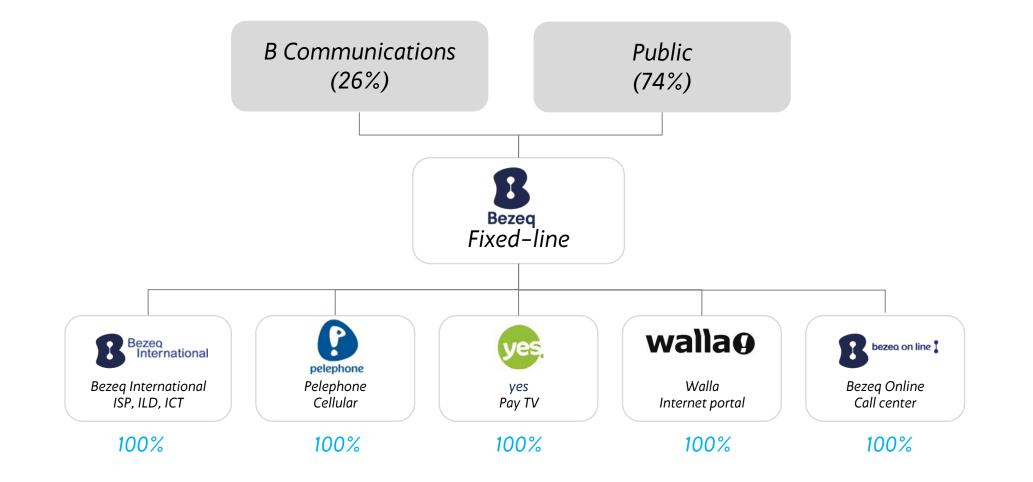
#### Bezeq group in numbers 2016



#### Diversified portfolio in all TMT sub-markets

\* Cellular Market share data as of 9/2016

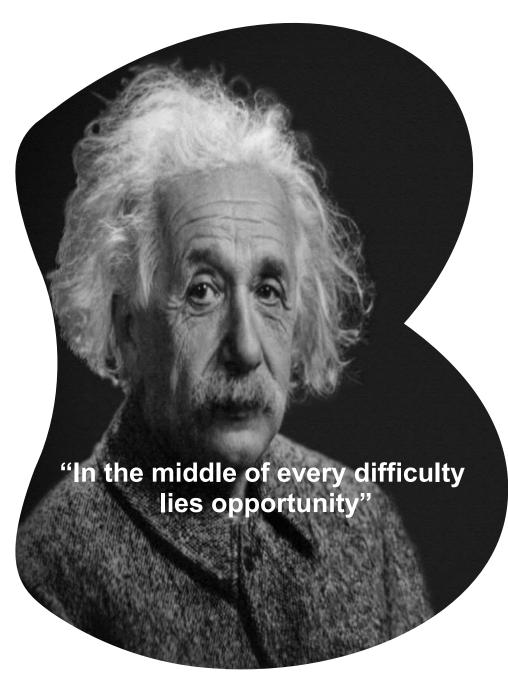
#### Bezeq Group Wide diversification of advanced telecom services





#### Regulatory Opportunities & Challenges

- Removal of corporate/structural separation
- Introduction of resale telephony market
- Increased flexibility in retail operations

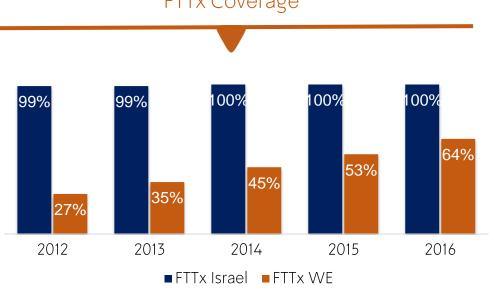




# Bezeq Fixed-Line

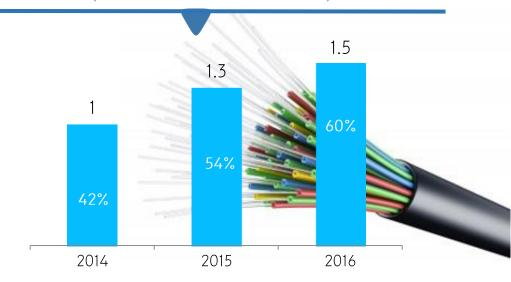
#### State-of-the-art fixed-line infrastructure

- Fully owned, newly built and ducted network provides Bezeq with a competitive edge
- NGN FTTC network that supports high bandwidth speeds (up to 100 mbps) deployed on a nation-wide basis ۲
- Launched in 2013, Fiber (FTTH/B) covers approximately 1.5 million or 60% of households and businesses in ۲ Israel



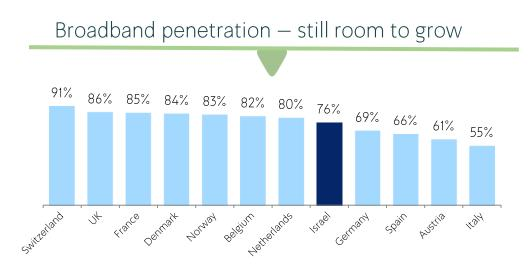
#### FTTx Coverage

#### Fiber (FTTH/B) Homes Passed (Million, % of households)



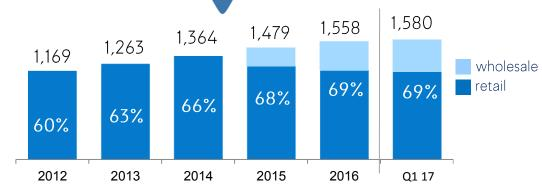
Source: Analysys Mason

# Broadband Market – Growing broadband market and increasing market share together with steady ARPU

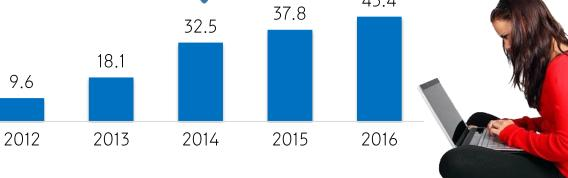


Source: Analysys Mason as of April 2017; Bezeq - Company estimates









Broadband Internet ARPU (in NIS) - Retail

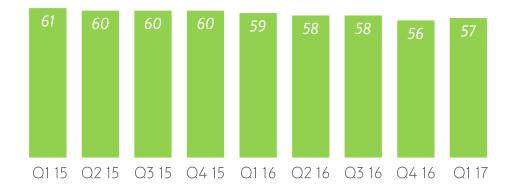


#### Fixed Line Telephony

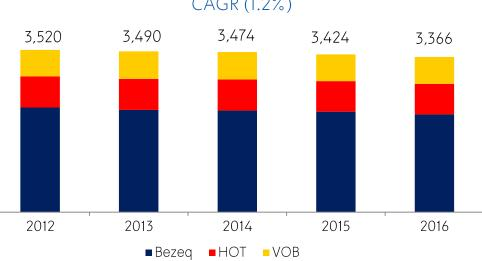
Moderate line erosion and nearly stable ARPL driven by demographics and geographic region



Average Revenue Per Line (NIS)







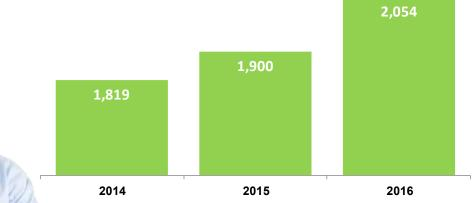
Total voice market remains stable CAGR (1.2%)

### Bezeq's business activities are one of the company's engine growths

- Present in all businesses almost every business has at least one Bezeq product
- Growth in sales of advanced DATA networks METRO, SDH, IPVPN
- Growth in revenues from advanced telephony: HIPT, Centrex
- IOT solutions: Smart Business, Smart Cities/Smart Places
- Innovative ICT services : Virtual servers, cloud services, cyber







#### Bezeq's future growth drivers

During the last year, Bezeq introduced Israel to the digital revolution with a wide smart offering, and invited its customers across all segments to join the digital revolution





# Pelephone

#### Pelephone – Ultra Fast and most innovative mobile network in Israel



- Exclusive, wholly owned network enables full flexibility and control over future technology roadmap
- First to begin deployment of unique technologies for spectrum optimization (Bean forming, MIMO 4x4) up to 50% improvement in speeds where deployed
- MOC approval to begin deployment of LTE Advanced high speed 4.5G network

#### Segmented marketing strategy and best in class sales distribution

- Multi brand strategy to support subscribers growth and manage cannibalization
- Most extensive points-of- presence in Israel mainly in retail chains from 50 in 2016 to 230 in 2017
- Constantly growing customer base for the last 8 quarters





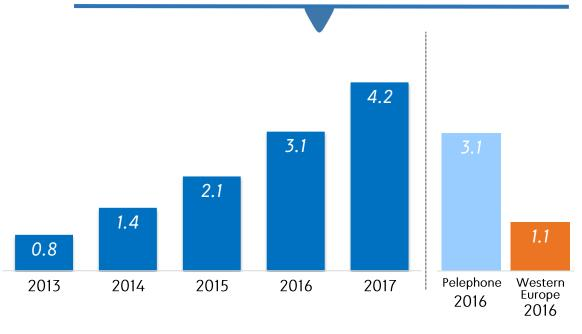


#### Pelephone – Future Upside

- Growing customer base increases the upside opportunity once market competitive dynamics stabilize
- Data monetization:
  - Rapidly increasing mobile broadband bandwidth consumption creates an opportunity to monetize this service in the future
  - New digital services (Big data, connected cars)



## Pelephone customer mobile broadband consumption (Average GB per subscriber)



Source: Western Europe 2016 - CISCO

B

Pelephone is best positioned for future growth in relation to competitors





### yes - 3 Key elements of marketing strategy

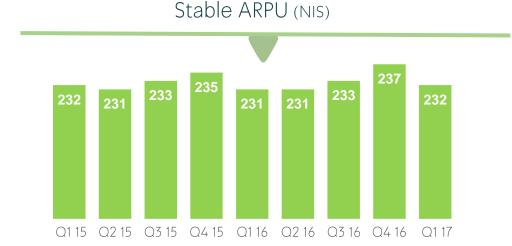
Surveys consistently show yes provides the "best customer experience" in Israel



#### yes – Best in class

es.Binge

- Rich and highly valued local and international programing
- Innovative technologies (4K content, multi-room access to main PVR, TV everywhere, etc...)
- Best customer service in the pay TV market
- In the last two years the TV market has become very competitive with new OTT players (Cellcom TV, Netflix, etc.)









## **Bezeq International**

#### Bezeq International – best in class technologies

- The only telecom player in Israel with direct ownership of a submarine cable connecting Israel to Europe
- Bezeq International's submarine cable as competitive edge:
  - Better serve its customers via virtually unlimited international bandwidth
  - Key differentiator versus competitors
  - Eliminates the need to lease capacity from third party submarine cable owners
- Ownership over largest data center network as a platform for growing cloud based services and applications

#### Global Network



# Bezeq International as a market leader in the ISP and ICT lines of business

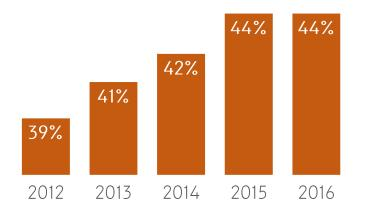


- Leading broadband Internet service provider among dozens of players in Israel
- •44% Internet market share
- Cutting-edge infrastructure
- Customized service plans
- Advanced IP services

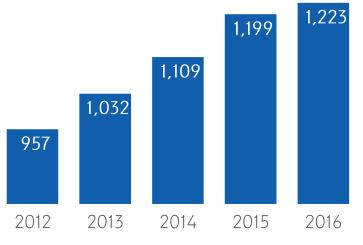
- Business class Internet, data, voice, hosting & integration services
- Israel's largest data center
- IT and Cloud Computing Services, Data Communication & Information Security Solutions



Bezeq International Broadband Market Share



Bezeq International Revenues from Internet, Data, PBX and ICT (NIS m)



B

## The future

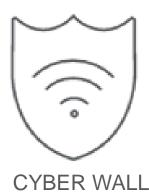




#### Future growth engines

- Bezeq poised to benefit from Israeli "Start Up Nation" technologies
- Future growth engines will add to Bezeq's valuation
- Product offerings include cyber services, cloud services, big data solutions, IOT starter kit, Walla digital advertising platform, etc...





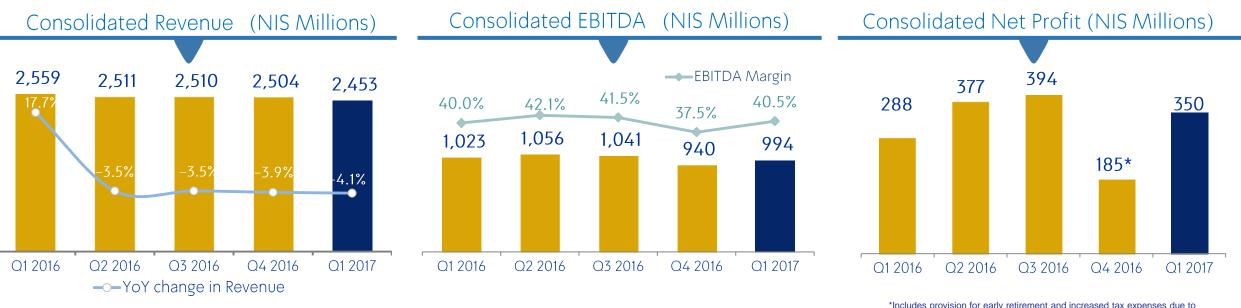




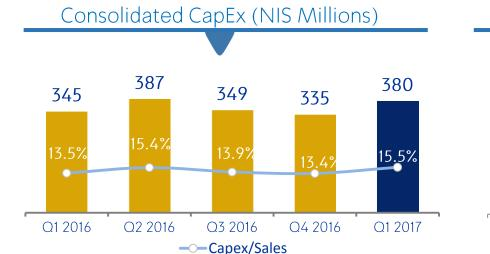
25

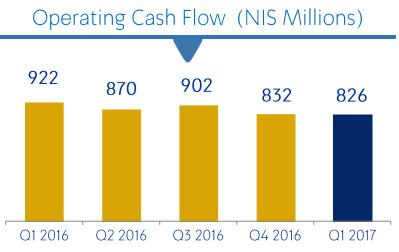
#### **Bezeq Group** – Financials

Q1 2017 includes only NIS 6 million of capital gains from the sale of real estate



\*Includes provision for early retirement and increased tax expenses due to decrease in corporate tax rates





#### Bezeq Group – 2017 Guidance

Net profit : EBITDA: Free cash flow: Approximately NIS 1.4 billionApproximately NIS 4.0 billionApproximately NIS 2.0 billion

The Company's forecasts detailed above are forward-looking information, as defined in the Securities Law, and are based on assessments, assumptions and expectations of the Company, including the following:

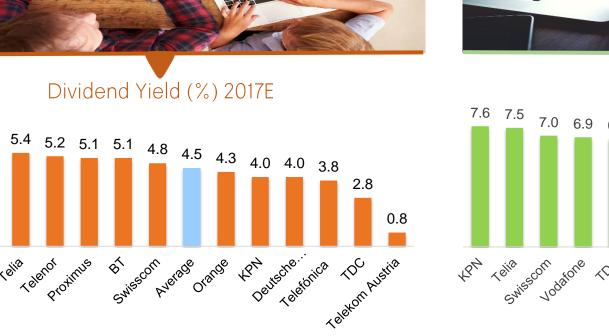
The forecasts do not include the effects, insofar as there are any, of a provision for the early retirement of employees and/or the signing of a collective labor agreement, the realization of Company rights in the real estate property "Sakia" or the cancellation of the Group's corporate/structural separation including the effects of the merger with yes.

The forecasts are based, among other factors, on the Group's assessments concerning the competition in the communications market and the regulation of the industry, as well as the economic situation in Israel, and consequently, the Group's ability to implement its plans for 2017. In addition, the forecasts include the positive effect of the early adoption of accounting standard IFRS 15, beginning January 1, 2017, on EBITDA in the amount of NIS 120–160 million and on net profits in the amount of NIS 60–90 million. Actual results may differ from those assessments, taking into account changes in the above mentioned factors and in the business conditions as well as in the impact of regulatory decisions, technological changes, developments in the communications market, and realization of risk factors detailed in the Group's periodic report for the year 2016.

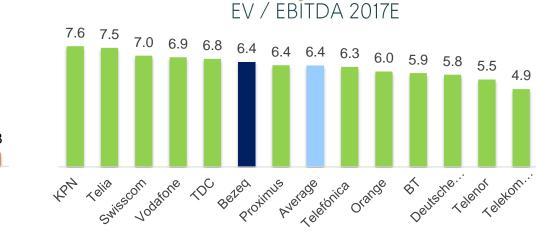
#### Sector Leading Dividend Policy

- Board of Directors approved dividend policy 100% of net income on a semi-annual basis
- Since 2006, Bezeq has distributed 100% of net income each year + two special dividends
- 2017 estimated dividend yield ~ 7.9%









Vodatore

*Leila* 

Beled

7.9

6.0

4.9

#### Bezeq – Key Take Aways

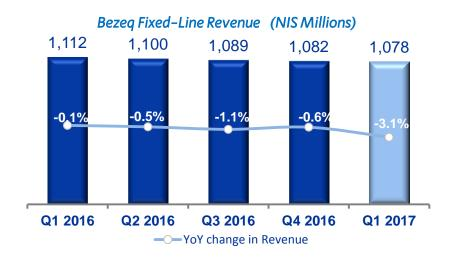


- Strong country economic growth
- State of the art infrastructure and high quality of service
- Regulatory limitations regarding structural separation
- Leading dividend yield among telecom peers
- New digital innovative growth engines

Bezeq is well positioned for future growth in the Israeli Telecom market

# Appendix

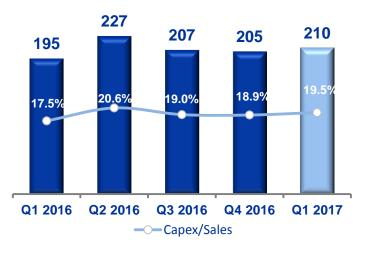
### **Bezeq Fixed Line – Financials**



Bezeq Fixed-Line EBITDA (NIS Millions)



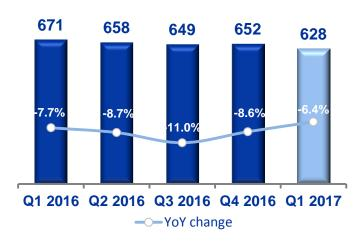
Bezeq Fixed-Line CapEx (NIS Millions)



Bezeq Fixed-Line Operating Cash Flow (NIS Millions)

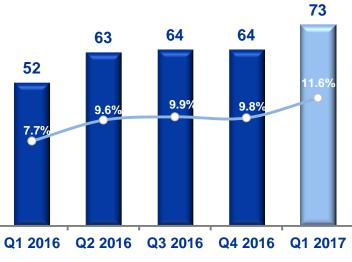


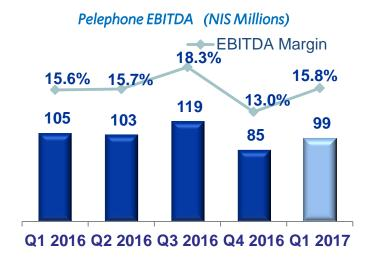
### **Pelephone** – **Financials**



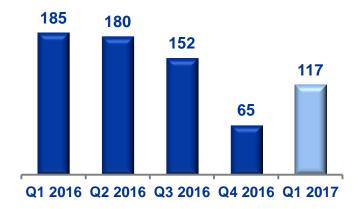
Pelephone Revenue (NIS Millions)

#### Pelephone CapEx (NIS Millions)

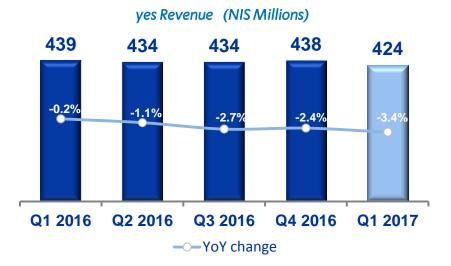




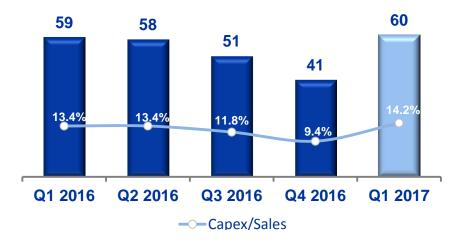
Pelephone Operating Cash Flow (NIS Millions)



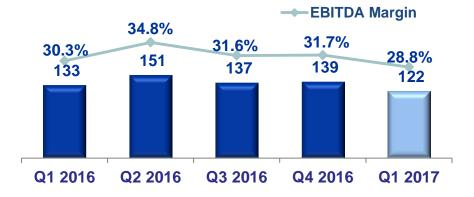
#### yes – Financials



#### yes CapEx (NIS Millions)





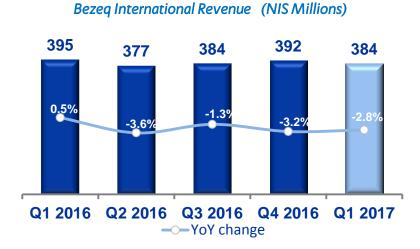


yes Operating Cash Flow (NIS Millions)



33

### Bezeq International – Financials



Bezeg International EBITDA (NIS Millions)

----EBITDA Margin




Bezeq International CapEx (NIS Millions)



Bezeq International Operating Cash Flow (NIS Millions)



34



### Thank You For more information please visit http://ir.bezeq.co.il